

WEEE Number: 80133970

YEAR

WARRANTŶ

INSTALLATION INSTRUCTION LED CABINET LIGHT

WITH PIR SENSOR



TECHNICAL DATA

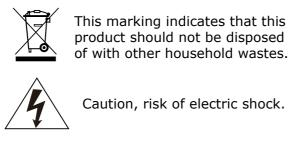
Model VT-8141 VT-8142 VT-8143 1.5W Watts 2W 2.5W 110lm 160lm 260lm Lumens 180° 180° 180° Beam Angle Body Type Aluminum Aluminum Aluminum 300*40*11mm 400*40*11mm 600*40*11mm Dimension LITHIUM 1500mA LITHIUM 2200mA LITHIUM 3000mA Battery Charging Time 4 Hours 6Hours 7 Hours 6~7 Hours Working Time 5~6 Hours 7~8 Hours Sensor Mode PIR Sensor PIR Sensor PIR Sensor 120° 120° 120° Detection Angle 3M~5M 3M~5M 3M~5M **Detection Distance** Delay Time 15s 15s 15s Input Voltage DC: 5V, 1A DC: 5V, 1A DC: 5V, 1A

INTRODUCTION & WARRANTY

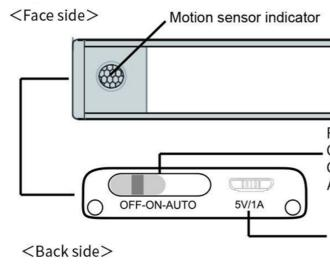
Thank you for selecting and buying V-TAC product. V-TAC will serve you the best. Please read these instructions carefully before starting the installation and keep this manual handy for future reference. If you have any another query, please contact our dealer or local vendor from whom you have purchased the product. They are trained and ready to serve you at the best. The warranty is valid for 2 years from the date of purchase. The warranty does not apply to damage caused by incorrect installation or abnormal wear and tear. The company gives no warranty against damage to any surface due to incorrect removal and installation of the product. The products are suitable for 10-12 Hours Daily operation. Usage of product for 24 Hours a day would void the warranty. This product is warranted for manufacturing defects only.


WARNING

- Please make sure to turn off the power before starting the installation.
- Installation must be performed by a qualified electrician. • The light source of this luminaire is not replaceable, when the light source reaches its end of life the whole luminaire should be replaced.
- Keep children away from this product or accessories.
- Do not use or store this product in a hot and humid place, or in a place with a lot of dust or oily smoke.
- Avoid strong vibration, shock, or excessive force to this product.
- Do not disassemble, repair, process or modify this product. Also, do not use it for any other purpose.
- When cleaning this product, do not use anything that contains volatile organic solvents such as benzine and thinner.
- If the battery of the target device becomes hot or you feel something is wrong while charging, stop using it immediately and contact us.
- When disposing of this product, follow the instructions of each local government and dispose of it correctly.
- For indoor use only.



PARTS OF ITEM





DLON

MULTI-LANGUAGE MANUAL QR CODE

Please scan the QR code to access the manual in multiple languages.

Function changeover switch ON The LED light is always on. OFF The LED light turns off. AUTO The motion sensor function is operating.

USB A connector

NOTE:

• Please charge in time when the light is dimmed.

• The numerical value of the LED light lighting time is an actual measurement value. It may vary depending on the usage environment.

FEATURES

• The LED light with motion sensor detects the movement of a person entering the detection area and automatically turns on the LED light and turns it off after a while.

(Motion sensing mode only takes effect at night or in a dark environment)

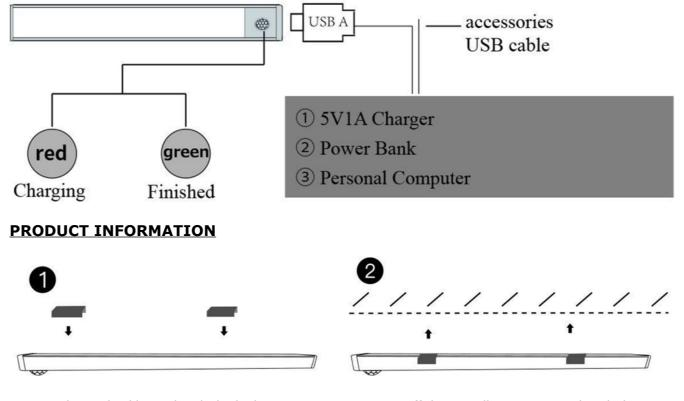
• Can be installed and used in closets, cabinets, kitchens, living rooms, entrances, etc.

CHARGING METHOD

• Please use an independent USB port or 5V/1A charger device first. If there is no such device, you can connect this product to a personal computer. Please connect it when the personal computer is turned on.

• Connect the a USB connector of the battery part to the USB port that can supply power. Charging will start automatically and the indicator light on the sensor will glow red.

When charging is complete, the indicator light will turns green.

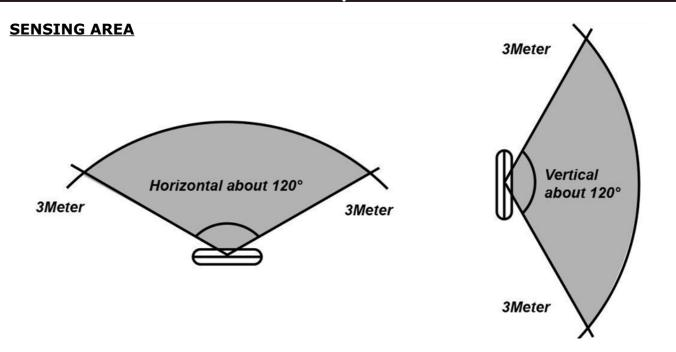


1.Using The 3M buckle to absorb the built-in magnet of the light.

2. Tear off the 3M adhesive tape and stick the lamp on the position where you want to install.

* Please refrain from installing in a place where the surface is painted.

- * 3M tape is hard to peel off once it is stuck, but once it is peeled off, the adhesive force will decrease, please try to avoid secondary pasting.
- * This product is not waterproof, please make sure to use it in a dry environment.



SENSING ACCURACY

After receiving this product, please check whether the motion sensing mode is effective. Please turn the switch to "AUTO" in a dark environment. After detecting human movement, the light will automatically light

NOTE: that in daylight or in sufficient light In the case of, the motion sensing mode is invalid.



IN CASE OF ANY QUERY/ISSUE WITH THE PRODUCT, PLEASE REACH OUT TO US AT: SUPPORT@V-TAC.EU FOR MORE PRODUCTS RANGE, INQUIRY PLEASE CONTACT OUR DISTRIBUTOR OR NEAREST DEALERS. V-TAC EUROPE LTD. BULGARIA, PLOVDIV 4000, BUL.L.KARAVELOW 9B